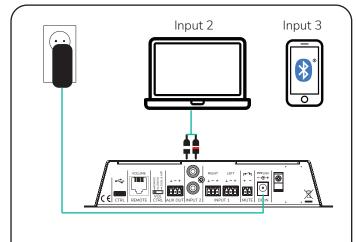


# **TUBE Quick Guide**

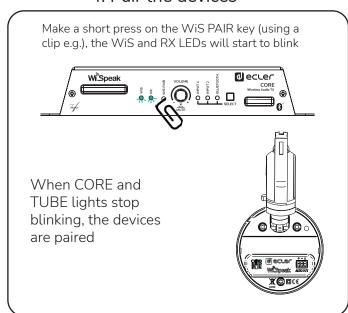


# 1. Plug in CORE transmitter

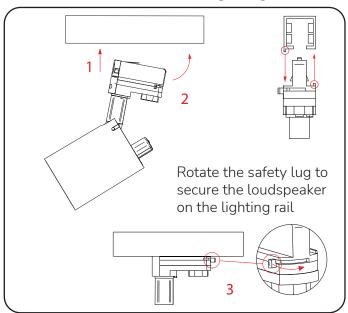


Connect the transmitter DC adapter to the electrical outlet and use one of the 3 available audio inputs to connect the music source

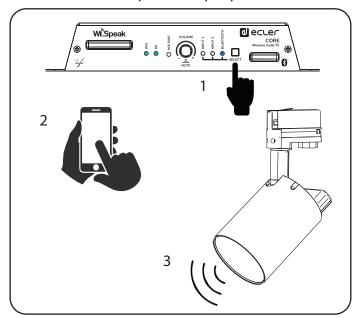
#### 4. Pair the devices



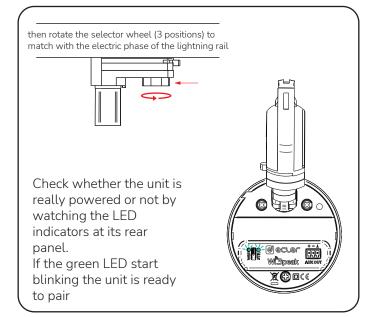
### 2. Insert TUBE in the lighting rail



## 5. Select the input and play the music!



#### 3. Power ON TUBE



### WiSpeak grip

Use WiSpeak grip app for set up and control functions







