Decrer

CUBE Quick Guide

2. Insert CUBE in the lighting rail

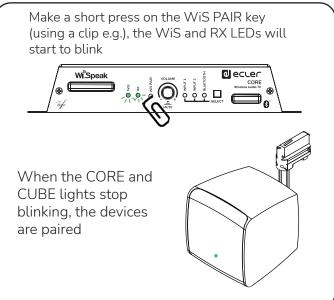


1. Plug in CORE transmitter

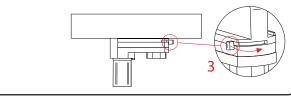
Connect the transmitter DC adapter to the electrical outlet and use one of the 3 available

electrical outlet and use one of the 3 available audio inputs to connect the music source

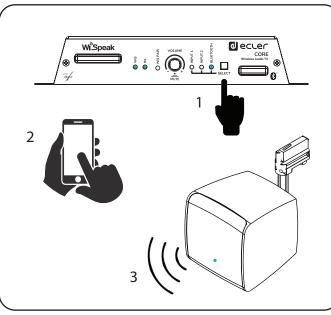
4. Pair the devices



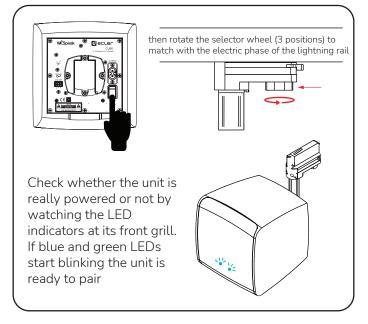
Rotate the safety lug to secure the loudspeaker on the lighting rail



5. Select the input and play the music!



3. Power ON CUBE



WiSpeak grip

Use WiSpeak grip app for set up and control functions







