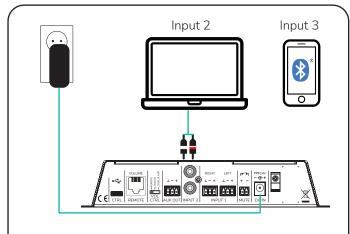


# GLOBE(PD) Quick Guide

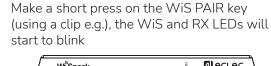


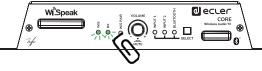
## 1. Plug in CORE transmitter



Connect the transmitter DC adapter to the electrical outlet and use one of the 3 available audio inputs to connect the music source

#### 4. Pair the devices

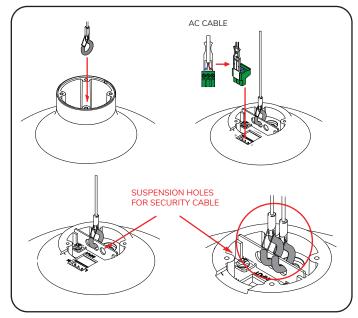




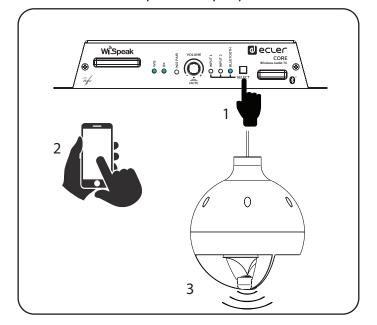
When the CORE and GLOBE lights stop blinking, the devices are paired



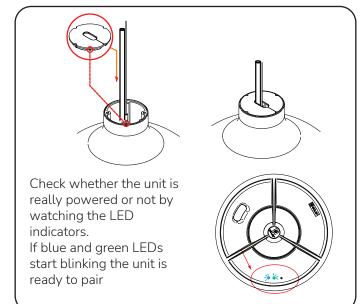
## 2. Hangs GLOBE from the ceiling



### 5. Select the input and play the music!



#### 3. Power ON GLOBE



# WiSpeak grip

Use WiSpeak grip app for set up and control functions





