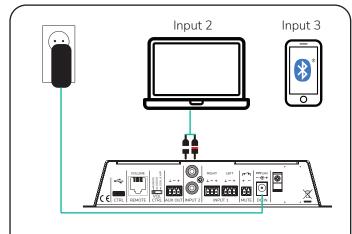


# GLOBE(RM) Quick Guide

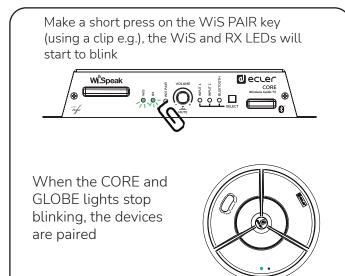


### 1. Plug in CORE transmitter

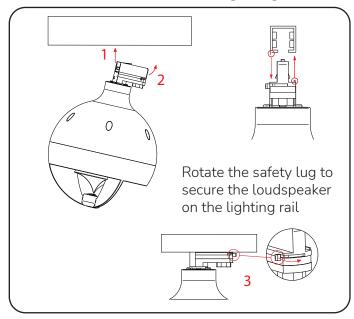


Connect the transmitter DC adapter to the electrical outlet and use one of the 3 available audio inputs to connect the music source

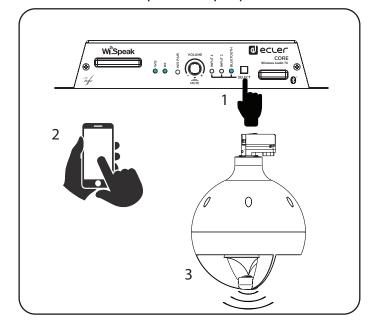
#### 4. Pair the devices



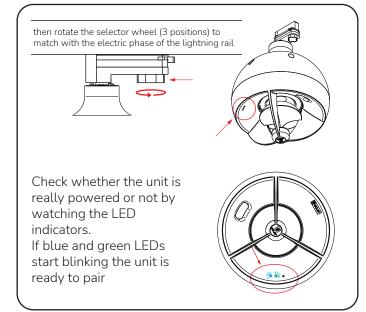
## 2. Insert GLOBE in the lighting rail



#### 5. Select the input and play the music!



#### 3. Power ON GLOBE



# WiSpeak grip

Use WiSpeak grip app for set up and control functions





