Decrer

IW103

CEILING LOUDSPEAKERS

In-ceiling / In-wall Loudspeakers



PRODUCT OVERVIEW

IW103 is a 3" in-ceiling / in-wall installation loudspeaker featuring a rectangular and discreet design, and including a high impedance transformer unit with 15 and 30 W power selections @ 100V line level.

KEY FEATURES

- Rectangular shaped loudspeaker for in-ceiling/in-wall installation
- 3" woofer
- 15W/30W @ 100V selector
- Spring loaded input terminals
- White finish (RAL 9003)
- EASE Win file available



APPLICATIONS

- Corporate and residential buildings
- Commercial premises
- Leisure centres
- Sound reinforcement in clubs, bars, etc.
- Health and sports centres
- Meeting and conference rooms
- 5.1 and 7.1 surround systems
- Auditoriums, museums



TECHNICAL SPECIFICATIONS

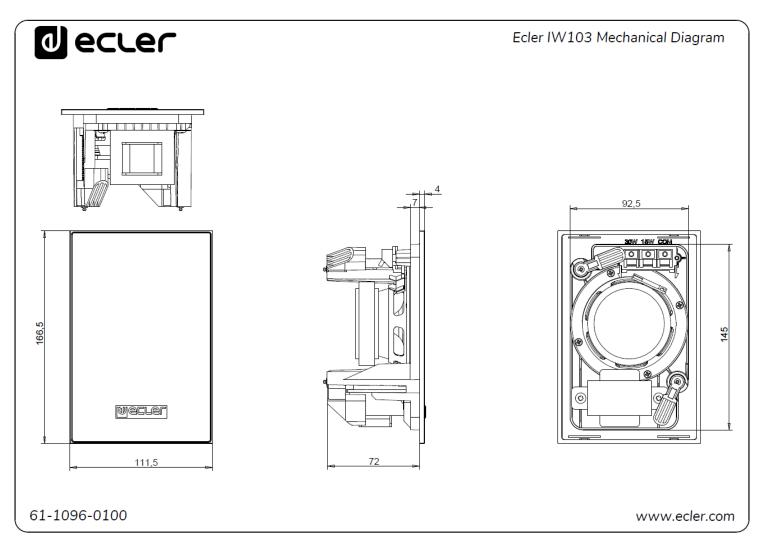
| 103 | |
|--|---|
| System | |
| Effective frequency range ¹ | 83 Hz-20 kHz |
| Coverage angle ² | 158°x158° (HxV) |
| Power handling | 30 W RMS / 120 W Peak |
| Sensitivity ³ | 84 dB (1W/1m) |
| Maximum SPL ⁴ | 99 dB continuous / 105 dB peak |
| Power options | 100V: 30W / 15W |
| Recommended amplifier power | 60 W RMS |
| Transducers | |
| Ways | 1 |
| Driver | 3" woofer |
| Nominal impedance | 667Ω/333Ω |
| Physical | |
| Connection type | Spring terminals |
| Power type selector | Changing the position of the terminals |
| Installation options | Wall or false ceiling |
| Enclosure material | ABS |
| Grille material | Aluminium, paintable |
| Finished color | White (RAL 9003) |
| Recommended cut out diameter | 147 x 95 mm / 5.79"x3.74" |
| Required depth | 80 mm / 3,14" |
| Ceiling thickness | 2mm / 0.078" min |
| - | 40mm / 1.57" max |
| Dimensions (WxHxD) | 110 x 165 x 80 mm / 4.33 x 6.5 x 3.15 in. |
| (| |

¹10dB below the sound pressure level at specified sensitivity

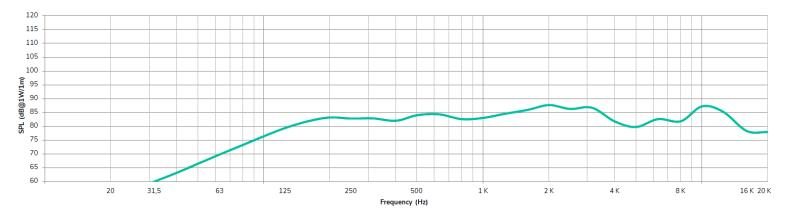
²6dB below the sound pressure level than that at the direction of maximum level, Average from 1 kHz to 4 kHz.
³Measured on-axis, far field and referenced to 1 meter by inverse square law. Average from 100 Hz to 10 kHz.
⁴Calculated from sensitivity and power handling specifications, exclusive of power compression

decrer

MECHANICAL DIAGRAM

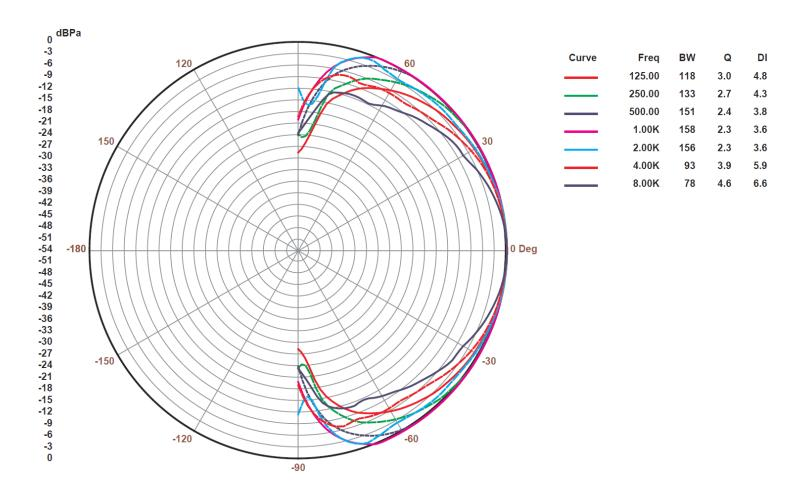


FREQUENCY RESPONSE



d eccer

POLAR DIAGRAMS





All product characteristics are subject to variation due to production tolerances. **NEEC AUDIO BARCELONA S.L.** reserves the right to make changes or improvements in the design or manufacturing that may affect these product specifications.

For technical requests address to your supplier, distributor or fill the contact form in our website, at Support / Technical Request.

Motors, 166-168 08038 Barcelona - Spain - (+34) 932238403 | information@ecler.com | www.ecler.com